
# GUT 50 CURB **ATWORK**



# **SPECIFICATIONS**



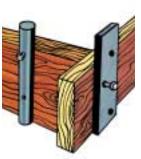
#### **HEAVY-DUTY FORMS**

LIGHTWEIGHT	FORMS

STANDARD 10' LENGTHS		STANDARD 10' LENGTHS			
HEIGHT OF FORM	TWO (2) POCKETS	THREE (3) POCKETS	HEIGHT OF FORM	TWO (2) POCKETS	THREE (3) POCKETS
4″	56 LBS.		4″	37 LBS.	39 LBS.
5″	62 LBS.	THIRD POCKET NORMALLY NOT REQUIRED ON	5″	42 LBS.	44 LBS.
6″	68 LBS.		6″	47 LBS.	50 LBS.
7″	74 LBS.		7″	51 LBS.	54 LBS.
8″	80 LBS.		8″	55 LBS.	58 LBS.
9″	86 LBS.	FORMS UNDER 12" HIGH	9″		63 LBS.
10″	91 LBS.		10″		67 LBS.
11″	96 LBS.		11″		75 LBS.
12″		109 LBS.	12″		80 LBS.
13" to 24" CONTACT FACTORY		13″ & 14″	CONTACT	FACTORY	
Standard BASE-LINE Heavy-Duty (10 ga.) Forms are supplied with: 4" base and 2" top tread; 3/16" full-height fixed end connections; 3/8" bar stock wedges; 10 ga. box-type stake pockets.		Standard SLIM-LINE Lightweight (12 ga.) Forms are supplied with: 2" base and 2" top tread; 10 ga. end connections; 3/8" bar stock wedges; 10 ga. V-type stake pockets.			

#### NAIL **STAKES**

The ideal accessory for wood forming. **Round nail stakes** can also be used as form stakes.



### **ACCESSORIES**



**FORM STAKES** 

Solid 3/4", 7/8" and 1" dia. steel stakes available in any length



FORM DIVISION

STAKE DIVISION



**METAL FORMS CORPORATION** SINC E 1909





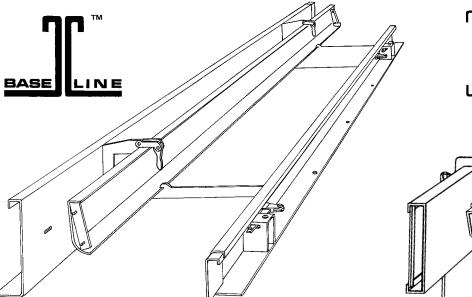
PLASTIC DIVISION

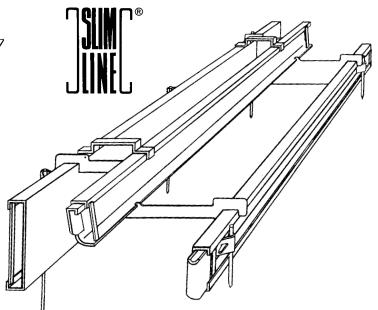
EOU IP ME NT DIVISION

**COPYRIGHT © METAL FORMS CORPORATION 2003** 

3334 NORTH BOOTH STREE T, MILW AUKEE, WISCONSIN 53212 U.S.A . • TEL: 414 • 964 • 4550 FAX: 414 • 964 • 4503 EMAIL: mel@metalforms.com • WEB: www.metalforms.com

## CURB & GUTTER FORMS

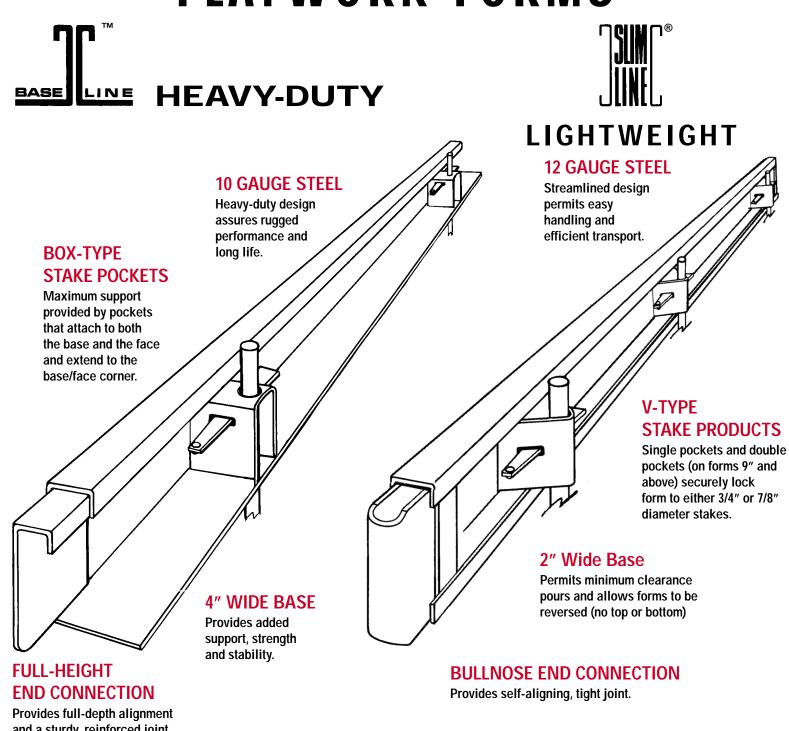




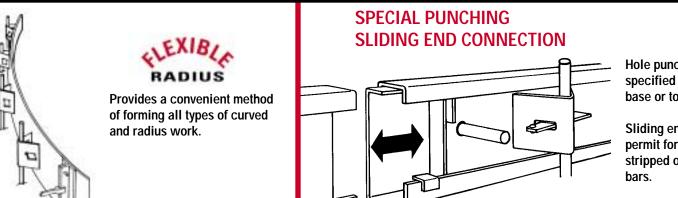
## **HEAVY-DUTY**

<b>10 ga. SPECIAL ANALYSIS STEEL</b> Heavy-duty design assures rugged performance and long life	— Material —	<b>12ga. SPECIAL ANALYSIS STEEL</b> Streamlined design permits easy handling and efficient transport
<b>4" WIDE</b> Provides added support and stability while facilitating easy clean-up	— BASE —	<b>2" WIDE</b> Permits minimum clearance pours and allows forms to be reversed
<b>BOX TYPE</b> Full-height pockets completely reinforce the form and maintain the face 90° to the base	STAKE POCKETS	V-TYPE Single pockets and double pockets (on forms 9" to 12" high) securely lock form to either <sup>3</sup> / <sub>4</sub> " or <sup>7</sup> / <sub>8</sub> " dia. stakes
<b>CLAMP TYPE</b> Clamps securely lock all forms into a solid, stationary unit	DIVISION PLATES	<b>SLIP-ON TYPE</b> Division plates drop over front and back forms at any location

# **FLATWORK FORMS**



and a sturdy, reinforced joint.



Hole punching can be specified in the face, base or top tread.

Sliding end connections permit forms to be stripped over dowel